6.4.3 Average percentage of teaching undergoing Faculty Development Programmers (FDP) including online programmers during the last five years (Orientation / Induction programmers, Refresher Course, Short-Term Courses, ect.,) 2022-2023



LAKSHMANKUMAR & ASSOCIATES

Chartered Accountants

AUDITOR'S REPORT TO THE TRUST MEMBERS OF INDIRA COLLEGE OF NURSING

(Runs under Indira Educational and Charitable Trust)

Report on the financial statements

1. We have audited the accompanying financial statement of INDIRA COLLEGE OF NURSING (runs under Indira Educational and Charitable Trust) Which comprise the Balance sheet as at March 31, 2023, and Income and Expenditure Account for the year ended, and a summary of significant accounting policies and other explanatory Information.

Management's Responsibility for the financial statements.

2. Management is responsible for the preparation of these financial statements that give a true and fair view of financial position and financial performance of the institution in accordance with the Accounting Principles generally accepted in India. This responsibility includes the design, implementation and maintenance of internal control relevant to the preparation and presentation of the financial statements that give a true and fair view and are free from material misstatement whether due to fraud or error.

Auditor's Responsibility

3. Our responsibility is to express as opinion on this financial statement based on our audit. We conducted our audit in accordance with the standards as auding issued by the institute of chartered Accountants of India. Those Standard require that we comply with ethical requirement and plan and perform the audit to obtain reasonable assurance about whether the financial statement is free from material misstatement.

4. An audit involves performing procedure to obtain audit evidence about the amount and disclosure in financial statements. The Procedure selected depend on the auditor's judgement, including the assessment of the risks of material misstatement of the financial statement

5. Believe that the audit evidence we have obtained is sufficient and appropriate to provide a basis for our opinion.

203

Nith

FNURSING

New # 18 gavanthan St T.Nagar

A12, Rams Apartments, New # 18, Bhagavanthan Street, T Nagar, Chennai-600 017, DUR - 631 203. 044 4852 9914 91 73581 86958 audit@lakassociates.co.in INDIRA COLLEGE OF NURSING (Indira Educational and Charitable Trust) Balance Sheet as at 31st March 2023

Particulars	Schedule	As on March 31, 2023	As on March 31, 2022
Sources of Funds			2022
Capital Fund	1	77,52,322	77,52,322
Reserves & Surplus	2	6,38,23,683	6,16,44,747
Secured Loans	3	-	4,55,278
Unsecured Loans	4	6,75,000	6,90,240
Total Sources of Funds		7,22,51,005	7,05,42,587
Application of Funds	(
Fixed Assets	5	4,48,63,763	4,87,36,300
ong Term Investments	6	42,10,184	41,17,405
Current Assets,Loans & Advances, De	7	2,39,57,938	2,21,17,142
Current Liabilities & Provisions	8	7,80,881	44,28,260
let Working Capital (7-8)		2,31,77,057	1,76,88,882
otal Application of Funds		7,22,51,005	7,05,42,587

For Lakshmankumar & Associates Chartered Accountants

For Indira Educational & Charitable Trust

Lakshman Kumar Ama araphennal-17 Proprietor Membership No. : 260543 Firm No. : 025432S

Date

Place

: February 26, 2024 : Chennai



INDIRA COLLEGE OF NURSING PANDUR - 631 203. THIRUVALLUR. R. Indira Trustee

(Indira Educational and Charitable Trust)

Income & Expenditure Account For The Year Ended 31st March 2023

Particulars	Schedules	As on March 31, 2023	As on March 31, 2022
Income			
Direct Income	9	2,54,77,501	2,49,10,002
Indirect Income	10	1,07,67,312	45,47,183
Total Income		3,62,44,813	2,94,57,185
Expenditures			
Employee Cost	11	1,66,79,863	1,24,66,581
Financial Expenses	12	32,115	19,198
Administrative Expenses	13	1,22,77,245	89,82,469
Total Expenditures		2,89,89,223	2,14,68,248
Income Before Depreciation		72,55,590	79,88,937
Depreciation	5	50,76,654	54,44,202
Excess of Income over Expenditures		21,78,936	25,44,735

For Lakshmankumar & Associates Chartered Accountants

New # 18 New # 18 Bhagavarithan St. T. Nagar Lakshman Kumar Amavara Dennai-17 Proprietor Membership No. : 260543 Firm No. : 025432S

V.G.Raajendran

For Indira Educational & Charitable Trust

V.G.Raajendrah Managing Trustee

R. Indira

Trustee

Date Place : February 26, 2024 : Chennai



(Indira Educational and Charitable Trust) Schedules to Balance Sheet as at 31st March 2023

Schedule 1 : Capital Fund

• •

Particulars	As on March 31, 2023	
Corpus Fund		2022
General Fund	2,000	2,000
	77,50,322	77,50,322
Total	77,52,322	77,52,322

Schedule 2 : Reserves & Surplus

Particulars	As on March 31, 2023	As on March 31, 2022
Opening Balance nsferred From Income And Expenditure	6,16,44,747	5,91,00,012
Closing Balance	21,78,936	25,44,735
	6,38,23,683	6,16,44,747

Schedule 3 : Secured Loans

Particulars	As on March 31, 2023	As on March 31, 2022
Shriram Transport Finance Co Ltd		4,55,278
Total	-	4,55,278


Schedule 4 : Unsecured Loans

Particulars	As on March 31, 2023	As on March 31, 2022
Loan from related parties Loan from Private parties	1,75,000	1,90,240
Total	5,00,000	5,00,000
Iotai	6,75,000	6,90,240

Schedule 6 : Long Term Investments

Particulars	As on March 31, 2023	As on March 31, 2022
Fixed Deposit - IOB	42,10,184	41,17,405
Total	42,10,184	41,17,405





(Indira Educational and Charitable Trust)

Schedule 7 : Current Assets, Loans & Advances

Particulars	As on March 31, 2023	As on March 31, 2022
Loans & Advances	6,361	6,361
Secuirity Deposits	10,00,000	10,00,000
Sundry Debtors	2,27,60,093	1,81,64,153
Cash & Bank Balances	1,91,484	2946628
Total	2,39,57,938	2,21,17,142

Schedule 8 : Current Liabilities & Provisions

Particulars	As on March 31, 2023	As on March 31, 2022
Group Institution Balance	(3,30,403)	36,05,461
Sundry Creditors	8,59,407	6,28,773
Provisions	2,51,877	1,94,026
Total	7,80,881	44,28,260

New # 18 Bhagavanthan St T. Nagar Chennai-17

PRINCIPAL

INDIRA COLLEGE OF NURSING BANBUR - 631 203. THIRUVALLUR



INDIRA COLLEGE OF NURSING Indira Educational and Charitable Trust Schedules to Income & Expenditure Account For The Year Ended 31st March 2023 Schedule 9 : Direct Income

Particulars	As on March 31, 2023	As on March 31, 2022
Tuition Fees Value Added Fees Break Batch Fees	1,96,47,501 58,30,000	1,94,45,002 54,65,000
Total	2,54,77,501	2,49,10,002

Schedule 10 : Indirect Income

Particulars	As on March 31, 2023	As on March 31, 2022
Other Income	2,91,712	80,683
Bus Fare	96,600	21,250
Application Fee	1,14,000	15,000
Transport Fees	69,85,000	33,34,250
Hostel Fees	32,75,000	10,50,000
Admision Canceleed/Reallocated Income	5,000	46,000
Total	1,07,67,312	45,47,183

Schedule 11 : Employee Cost

Particulars	As on March 31, 2023	As on March 31, 2022
Salary to staffs	1,41,35,477	1,03,10,015
Employer Contribution to P.F	16,96,257	15,22,282
Staff Welfare	8,48,129	6,34,284
Total	1,66,79,863	1,24,66,581

Schedule 12 : Financial Expenses

Particulars	As on March 31, 2023	As on March 31, 2022
Bank Charges	32,115	19,198
Interest Bank		all and the second second
Total	32,115	19,198


New # 18 Bhagavanthan St T. Nagar Chennai-17 DACCO CIPAL INDIRA COLLEGE OF NURSING EG PANDUR - 631 203. PANDUR THIRUVALLUR 31 203 RUVALLUF & DIST

Ð

INDIRA COLLEGE OF NURSING Schedule 13 : Administrative Expenses

Particulars	As on March 31, 2023	As on March 31, 2022
Admission Expenses	3,87,095	2,91,008
Examination Expenses	1,84,124	1,38,419
Guest Lecturer Charges	1,14,534	86,103
Students Scholarship	6,16,162	4,63,214
University Affiliation Fees	16,05,750	9,59,920
College Function Expenses	3,20,404	2,40,871
Clinical Expenses	10,14,855	7,62,941
Vehicle Maintance	8,69,876	6,53,950
Advertisement Expenses	1,08,734	81,744
Amc Contract	3,84,195	2,88,828
Seminars/Conference Expenses	3,26,203	2,45,231
Books & Periodicals	5,79,917	4,35,966
College House Keeping	2,31,967	1,74,387
Consultancy Charges	2,89,959	2,17,983
Medical Camp Expenses	6,16,162	4,63,214
Documentaion Charges	86,988	65,395
Donation	21,747	16,349
Electricity Charges	2,74,011	2,05,994
Garden Expenses	47,843	35,967
Generator Maintenance	62,341	46,866
Mess Expenses	1,78,324	1,34,060
Inspection Expenses	1,08,734	81,744
nsurance Charges	1,81,224	1,36,239
Lab Expenses	2,89,959	2,17,983
Office Maintenance	2,63,862	1,98,365
Pooja Expenses	72,490	54,496
Postage & Telegram	60,891	45,776
Printing & Stationery	1,15,983	87,193
Rates & Taxes	30,446	22,888
Registration Fees	56,542	42,507
Rent	12,00,001	9,02,129
Repairs & Maintenance	5,29,174	3,97,819
Security Charges	5,95,865	4,47,955
elephone Expenses	36,245	27,248
ravelling & Conveyance	2,39,216	1,79,836
Iniform Expenses	1,75,425	1,31,880
Total	1,22,77,245	89,82,469





1	S	=
	0	A
	2	2
	š	70
	=	Þ
	=	0
	0	ä
	Cn.	¥
	**	-
12	Schedule 5 : FIXED ASSETS	m
	×	G
	m	m
	U	~
	-	0
	in	-11
	čó	Z
	m	C
	4	7
	(i)	5
		INDIRA COLLEGE OF NURSING
		ā

Fixed Assets Schedule as per Income Tax Act, 1961 as on 31st March 2023

4,48,63,763	50,76,654 4,48,63,763	4,99,40,417		90,/14	11,10,400				
9,30,649	1,64,232	10,84,001		00.74.	11 13 403	4,87,36,300		ional	
		1002.002			4,51,522	6,43,359	15%	Total	
2,85,614	50,402	3,36,016						DOOKS	ת
1,26,237	14,273	1,40,510		90,714		3,36,016	15%	Computers & Accessories	10
				3		49,796	15%	Lab.Instruments	4
7.16.514	79,613	7,96,127	•		0,01,881	1		Equipments	
					0 01 001	1.34.246	10%	Furniture & Fixtures	3
1,84,381	32,538	2,16,919	,					Furniture & Fixtures	F
						2,16,919	15%	Vehicle	N
4,26,20,368	47,35,596	4,73,55,964						Vehicles	
						4,73,55,964	10%	College Buildings	-
								Land & Buildings	
WDV as on 31.03 2023	Uepreciation for the year	Total	Deletions	After Sep	Before Sep	01.04.2022	Lebu		
				ons	Additions	WDV as on	Rate of	Particulars	SI No.
				Source and the second s	CONTRACTOR OF A DESCRIPTION OF A DESCRIP				



..

2021-2022

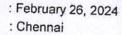
(Indira Educational and Charitable Trust) Balance Sheet as at 31st March 2022

Particulars	Schedule	As on March 31, 2022	As on March 31 2021
Sources of Funds		-VLL	2021
Capital Fund	1	77,52,322	77,52,322
Reserves & Surplus	2	6,16,44,747	5,91,00,012
Secured Loans	3	4,55,278	6,54,341
Unsecured Loans	4	6,90,240	6,75,000
Fotal Sources of Funds		7,05,42,587	6,81,81,675
Application of Funds			and the second
Fixed Assets	5	4,87,36,300	5,31,17,043
ong Term Investments	6	41,17,405	20,59,882
urrent Assets, Loans & Advances, Deposits	7	2,21,17,142	54,70,752
urrent Liabilities & Provisions	8	44,28,260	(75,33,998)
et Working Capital (7-8)		1,76,88,882	1,30,04,750
otal Application of Funds	ŀ	7,05,42,587	6,81,81,675

For Lakshmankumar & Associates Chartered Accountants



Date : Februa Place : Chenna





For Indira Educational & Charitable Trust

V.G.Raajendran Managing Trustee

R. Indira Trustee

(Indira Educational and Charitable Trust)

Income & Expenditure Account For The Year Ended 31st March 2022

Particulars	Schedules	As on March 31, 2022	As on March 31, 2021
Income			187
Direct Income	9	2,49,10,002	2,03,73,002
Indirect Income	10	45,47,183	3,06,244
Total Income		2,94,57,185	2,06,79,246
Expenditures			
Employee Cost	11	1,24,66,581	88,57,485
Financial Expenses	12	19,198	10,188
Administrative Expenses	13	89,82,469	59,89,098
Total Expenditures		2,14,68,248	1,48,56,771
Income Before Depreciation		79,88,937	58,22,475
Depreciation	5	54,44,202	59,23,142
Excess of Income over Expenditures		25,44,735	(1,00,667)

For Lakshmankumar & Associates Chartered Accountants

For Indira Educational & Charitable Trust

New # 18 Bhagavanthan St. T. Nagar Chennai-17

V.G.Raajendran

kin R. Indira

Lakshman Kumar Amavarapu Proprietor Membership No. : 260543 Firm No. : 025432S

Managing Trustee

Trustee

Date Place : February 26, 2024



(Indira Educational and Charitable Trust) Schedules to Balance Sheet as at 31st March 2022

Schedule 1 : Capital Fund

Particulars	As on March 31,	As on March 31,
Corpus Fund	2022	2021
General Fund	2,000	2,000
	77,50,322	77,50,322
Total	77,52,322	77,52,322

Schedule 2 : Reserves & Surplus

Particulars Opening Balance	As on March 31, 2022	As on March 31, 2021
Transferred From Income And Expenditure Act	5,91,00,012	5,92,00,679
Closing Balance	25,44,735	(1,00,667)
3 - Maileo	6,16,44,747	5,91,00,012

Schedule 3 : Secured Loans


Particulars	As on March 31, 2022	As on March 31, 2021
Shriram Transport Finance Co Ltd	4,55,278	the second se
Total	4,55,278	6,54,341

Schedule 4 : Unsecured Loans

Particulars Loan from related parties	As on March 31, 2022	As on March 31, 2021
Loan from Private parties	1,90,240	1,75,000
Total	5,00,000	5,00,000
	6,90,240	6,75,000

Schedule 6 : Long Term Investments

Particulars	As on March 31, 2022	As on March 31, 2021
Fixed Deposit - IOB	41,17,405	20,59,882
Total	41,17,405	and the second se



RINCIPAL NDIRA COLLEGE OF NURSING PANDUR - 631 203. THIRUVALLUR



INDIRA COLLEGE OF NURSING (Indira Educational and Charitable Trust) Schedule 7 : Current Assets,Loans & Advances

Particulars	As on March 31, 2022	As on March 31, 2021
Loans & Advances	6,361	6.361
Secuirity Deposits	10,00,000	10,00,000
Sundry Debtors	1,81,64,153	27,64,793
Cash & Bank Balances	2946628	1699598
Total	2,21,17,142	54,70,752

Schedule 8 : Current Liabilities & Provisions

Particulars	As on March 31, 2022	As on March 31, 2021
Group Institution Balance	36,05,461	(80,91,109)
Sundry Creditors	6,28,773	4,19,237
Provisions	1,94,026	1,37,874
Total	44,28,260	(75,33,998)



PRINCIPAL NDIRA COLLEGE OF NURSING PANDUR - 631 203. THIRUVALLUR



INDIRA COLLEGE OF NURSING Indira Educational and Charitable Trust Schedules to Income & Expenditure Account For The Year Ended 31st March 2022 Schedule 9 : Direct Income

Particulars	As on March 31, 2022	
Tuition Fees Value Added Fees Break Batch Fees	1,94,45,002 54,65,000	2021 1,88,83,002 14,90,000
Total	2,49,10,002	2,03,73,002

Schedule 10 : Indirect Income


Particulars	As on March 31, 2022	As on March 31, 2021
Other Income	80,683	
Bus Fare	21,250	2,994
Application Fee	15,000	le la companya
Transport Fees		17,000
Hostel Fees	33,34,250	2,31,250
Admision Canceleed/Reallocated Income	10,50,000	
	46,000	55,000
Total	45,47,183	3,06,244


Schedule 11 : Employee Cost

Particulars	As on March 31, 2022	As on March 31, 2021
Salary to staffs Employer Contribution to P.F Staff Welfare	1,03,10,015 15,22,282 6,34,284	68,24,151 14,35,295
Total	1,24,66,581	5,98,039 88,57,485

Schedule 12 : Financial Expenses

Particulars	As on March 31, 2022	As on March 31, 2021
Bank Charges Interest Bank	19,198	10,188
Total	19,198	10,188







INDIRA COLLEGE OF NURSING Schedule 13 : Administrative Expenses

Particulars	As on March 31, 2022	As on March 31, 2021
Admission Expenses	2,91,008	1,98,769
Examination Expenses	1,38,419	94,546
Guest Lecturer Charges	86,103	58,812
Students Scholarship	4,63,214	3,16,392
University Affiliation Fees	9,59,920	5,09,400
College Function Expenses	2,40,871	1,64,524
Clinical Expenses	7,62,941	5,21,117
Vehicle Maintance	6,53,950	4,46,672
Advertisement Expenses	81,744	55,834
Amc Contract	2,88,828	1,97,280
Seminars/Conference Expenses	2,45,231	1,67,502
Books & Periodicals	4,35,966	2,97,781
College House Keeping	1,74,387	1,19,112
Consultancy Charges	2,17,983	1,48,891
Medical Camp Expenses	4,63,214	3,16,392
Documentaion Charges	65,395	44,667
Donation	16,349	11,167
Electricity Charges	2,05,994	1,40,702
Garden Expenses	35,967	24,567
Generator Maintenance	46,866	32,011
less Expenses	1,34,060	91,568
nspection Expenses	81,744	55,834
nsurance Charges	1,36,239	93,057
ab Expenses	2,17,983	1,48,891
Office Maintenance	1,98,365	1,35,490
Pooja Expenses	54,496	37,223
ostage & Telegram	45,776	31,267
rinting & Stationery	87,193	59,556
ates & Taxes	22,888	15,634
egistration Fees	42,507	29,034
ent	9,02,129	6,16,187
epairs & Maintenance	3,97,819	2,71,725
ecurity Charges	4,47,955	3,05,970
elephone Expenses	27,248	18,611
ravelling & Conveyance	1,79,836	1,22,835
niform Expenses	1,31,880	90,079
Total	89,82,469	59,89,098

9,098

New # 18 Bhagavanthan St. T.Nagar Chennal-17

DN

INDIRA COLLEGE OF NURSING PAL PANDUR - 631 203. THIRUVALLUR

	Tax Act, 1961 as on 31st March 2022	ix Act, 1961	as on 31st Mar	ch 2022					
SI No.	Particulars	Rate of	WDV as on	Additions	ions				
		Depn	01.04.2021	Before Sep	After Sen	Deletions	Total	Depreciation	WDV as on
				dan and	dae tanu			for the year	31.03.2022
	Land & Buildings								
-	College Buildings	10%	A 30 66 900						
	Vehicles	i	0,20,00,209		5,31,975		5,25,88,184	52.32 220	173 55 00
N	Vehicle	15%	7 55 100						
	Furniture & Fixtures		-,, 199			•	2,55,199	38,280	2 16 910
ω	Furniture & Fixtures	10%	7 580						-1
	Equipments		.,		1,34,149	•	1,41,709	7,463	1 34 946
4	Lab.Instruments	15%	78 783						1,01,210
	Computers & Accessories	15%	205,203			•	58,583	8.787	10 706
	Books	10.70	4,00,041		1,74,293		3,79,934	43,918	3 36 0,64
თ	Library Books	15%	רזמ ננג ת						0,00,010
	Total	i de la	100,00,1	2,23,042		•	7,56,893	1 13 531	0
			0,01,17,043	2,23,042	8,40,417		E 44 00 PAA		600,000





COLON.


2020-2021

INDIRA COLLEGE OF NURSING (Indira Educational and Charitable Trust) Balance Sheet as at 31st March 2021

読

Particulars	Schedule	As on March 31, 2021	As on March 31, 2020
Sources of Funds		LULI	2020
Capital Fund	1	77,52,322	77,52,322
Reserves & Surplus	2	5,91,00,012	5,92,00,679
Secured Loans	3	6,54,341	6,91,157
Unsecured Loans	4	6,75,000	5,00,000
Total Sources of Funds	ŀ	6,81,81,675	6,81,44,158
Application of Funds			
Fixed Assets	5	5,31,17,043	5,79,49,574
ong Term Investments	6	20,59,882	15,20,420
Current Assets, Loans & Advances, Deposits	7	54,70,752	74,54,848
urrent Liabilities & Provisions	8	(75,33,998)	(12, 19, 316)
et Working Capital (7-8)	a service -	1,30,04,750	86,74,164
otal Application of Funds	-	6,81,81,675	6,81,44,158

For Lakshmankumar & Associates Chartered Accountants



Date Place

: February 26, 2024 : Chennai For Indira Educational & Charitable Trust

V.G.Raajendran Managing Trustee

R. Indira Trustee



(Indira Educational and Charitable Trust)

Income & Expenditure Account For The Year Ended 31st March 2021

Particulars	Schedules	As on March 31, 2021	As on March 31, 2020
Income		Augusta and a second	
Direct Income	9	2,03,73,002	2,20,60,000
Indirect Income	10	3,06,244	1,94,798
Total Income		2,06,79,246	2,22,54,798
Expenditures			under Staten der
Employee Cost	11	88,57,485	82,40,760
Financial Expenses	12	10,188	14,200
Administrative Expenses	13	59,89,098	62,79,574
Total Expenditures		1,48,56,771	1,45,34,534
Income Before Depreciation		58,22,475	77,20,264
Depreciation	5	59,23,142	64,77,665
Excess of Income over Expenditures		(1,00,667)	12,42,599

For Lakshmankumar & Associates Chartered Accountants

New # 18 New # 18 Bhagavanthan St. T. Nagar Chennai-17 Proprietor Membership No. : 260543 Firm No. : 025432S

Date	: Fe
Place	: CI

February 26, 2024 Chennai For Indira Educational & Charitable Trust

V.G.Raajendran

Managing Trustee

R. Indira Trustee



INDIRA COLLEGE OF NURSING (Indira Educational and Charitable Trust) Schedules to Balance Sheet as at 31st March 2021

Schedule 1 : Capital Fund

Particulars	As on March 31,	
Corpus Fund	2021	2020
General Fund	2,000	2,000
A CARLEND AND	77,50,322	77,50,322
Total	77,52,322	77,52,322

Schedule 2 : Reserves & Surplus

As on March 31, 2021	As on March 31, 2020
5,92,00,679	0110100,000
the second se	12,42,599 5,92,00,679
	2021

Schedule 3 : Secured Loans


Particulars Shriram Transport Finance Co Ltd	As on March 31, 2021	As on March 31, 2020
	6,54,341	6,91,157
Total	6,54,341	6,91,157

Schedule 4 : Unsecured Loans

Particulars	As on March 31, 2021	As on March 31, 2020
Loan from related parties Loan from Private parties	1,75,000	
Total	5,00,000	5,00,000
Total	6,75,000	5,00,000

Schedule 6 : Long Term Investments

Particulars	As on March 31, 2021	As on March 31, 2020
Fixed Deposit - IOB	20,59,882	15,20,420
Total	20,59,882	15,20,420





(Indira Educational and Charitable Trust)

Schedule 7 : Current Assets, Loans & Advances

Particulars	As on March 31, 2021	As on March 31, 2020
Loans & Advances	6,361	6,361
Secuirity Deposits	10,00,000	10,00,000
Sundry Debtors	27,64,793	63,25,850
Cash & Bank Balances	1699598	122637
Total	54,70,752	74,54,848

Schedule 8 : Current Liabilities & Provisions

Particulars	As on March 31, 2021	As on March 31, 2020
Group Institution Balance	(80,91,109)	(19,45,244)
Sundry Creditors	4,19,237	4,39,570
Provisions	1,37,874	2,86,358
Total	(75,33,998)	(12,19,316)

UMAR & New # 18 Bhagavanthan St. T. Nagar Chennai-17 HA ACC



INDIRA COLLEGE OF NURSING Indira Educational and Charitable Trust Schedules to Income & Expenditure Account For The Year Ended 31st March 2021 Schedule 9 : Direct Income

Particulars	As on March 31, 2021	As on March 31, 2020
Tuition Fees Value Added Fees Break Batch Fees	1,88,83,002 14,90,000	1,06,30,000 1,14,30,000
Total	2,03,73,002	2,20,60,000

Schedule 10 : Indirect Income


Particulars	As on March 31, 2021	As on March 31, 2020
Other Income	2,994	83,898
Bus Fare	2,001	
Application Fee	17.000	9,650
Transport Fees	17,000	21,000
Hostel Fees	2,31,250	54,250
		26,000
Admision Canceleed/Reallocated Income	55,000	
Total	3,06,244	1,94,798


Schedule 11 : Employee Cost

Particulars	As on March 31, 2021	As on March 31, 2020
Salary to staffs	68,24,151	64,53,891
Employer Contribution to P.F	14,35,295	12,61,319
Staff Welfare	5,98,039	5,25,550
Total	88,57,485	82,40,760

Schedule 12 : Financial Expenses

Particulars	As on March 31, 2021	As on March 31, 2020
Bank Charges Interest Bank	10,188	14,200
Total	10,188	14,200







INDIRA COLLEGE OF NURSING Schedule 13 : Administrative Expenses

Particulars	As on March 31, 2021	As on March 31, 2020
Admission Expenses	1,98,769	2,02,029
Examination Expenses	94,546	96,096
Guest Lecturer Charges	58,812	59,776
Students Scholarship	3,16,392	3,21,582
University Affiliation Fees	5,09,400	7,10,000
College Function Expenses	1,64,524	1,67,223
Clinical Expenses	5,21,117	5,29,664
Vehicle Maintance	4,46,672	4,53,998
Advertisement Expenses	55,834	56,750
Amc Contract	1,97,280	2,00,516
Seminars/Conference Expenses	1,67,502	1,70,249
Books & Periodicals	2,97,781	3,02,665
College House Keeping	1,19,112	1,21,066
Consultancy Charges	1,48,891	1,51,333
Medical Camp Expenses	3,16,392	3,21,582
Documentaion Charges	44,667	45,400
Donation	11,167	11,350
Electricity Charges	1,40,702	1,43,009
Garden Expenses	24,567	24,970
Generator Maintenance	32,011	32,537
Mess Expenses	91,568	93,070
Inspection Expenses	55,834	56,750
Insurance Charges	93,057	94,583
Lab Expenses	1,48,891	1,51,333
Office Maintenance	1,35,490	1,37,713
Pooja Expenses	37,223	37,833
Postage & Telegram	31,267	31,780
Printing & Stationery	59,556	60,533
Rates & Taxes	15,634	15,890
Registration Fees	29,034	29,510
Rent	6,16,187	6,26,294
Repairs & Maintenance	2,71,725	2,76,182
Security Charges	3,05,970	3,10,989
Felephone Expenses	18,611	18,917
Travelling & Conveyance	1,22,835	1,24,849
Jniform Expenses	90,079	91,556
Total	59,89,098	62,79,574

NATE Bhagavanthan St. T. Nagar Chennai-17 NDIRA COLLEGE OF NURSING PANDUR - 631 203. THIRUVALLUR OIGM C DUR 203 LLUR

MARA

New # 18

RED ACCO

9A

ES

÷,

Schedule 5 : FIXED ASSETS

Fixed Assets Schedule as per Income Tax Act, 1961 as on 31st March 2021

		The second secon							
SI No.	Particulars	Rate of	WDV as on	Addit	Additions	-		Donalati	
		nepn	01.04.2020	Before Sep	After Sen	Deletions	Total	uepreciation for the	WDV as on
								ior me year	31.03.2021
	Land & Buildings								
-	College Buildings	10%	5.71.06.220	1 36 301					
	Vehicles			+00°'00'1	5,06,174		5,78,08,778	57,52,569	5,20,56,209
3	Vehicle	15%	3.00.234						
	Furniture & Fixtures					•	3,00,234	45,035	2,55,199
e	Furniture & Fixtures	10%	8.400						
	Equipments					,	8,400	840	7,560
4	Lab.Instruments	15%	68 921						
S	Computers & Accessories	15%	42 884			•	68,921	10,338	58,583
	Books		, i		1,82,908		2,25,792	20,151	2.05.641
9	Library Books	15%	4.22.915	2.05.145					
	Total			C+1 '00'			6,28,060	94.209	533.851
			5,13,43,574	3,41,529	7,49,082	•	5.90.40.185	60 22 4AD	100'00'0
							201 101 10010	33,23,142	5,31,17,043






2019-2020

INDIRA COLLEGE OF NURSING (Indira Educational and Charitable Trust) Balance Sheet as at 31st March 2020

e . . .

Particulars	Schedule	As on March 31, 2020	As on March 31, 2019
Sources of Funds			
Capital Fund	1	77,52,322	77,52,322
Reserves & Surplus	2	5,92,00,679	5,79,58,080
Secured Loans	3	6,91,157	3,44,058
Unsecured Loans	4	5,00,000	5,00,000
Total Sources of Funds		6,81,44,158	6,65,54,460
Application of Funds			
Fixed Assets	5	5,79,49,574	5,97,91,190
ong Term Investments	6	15,20,420	7,50,000
Current Assets,Loans & Advances, Deposits	7	74,54,848	44,83,191
Current Liabilities & Provisions	8	(12,19,316)	(15,30,079)
let Working Capital(7-8)		86,74,164	60,13,270
otal Application of Funds		6,81,44,158	6,65,54,460

For Lakshmankumar & Associates Chartered Accountants



Date Place : February 26, 2024 : Chennai For Indira Educational & Charitable Trust

V.G.Raajendran,

Managing Trustee

R. Indira

Trustee



(Indira Educational and Charitable Trust)

Income & Expenditure Account For The Year Ended 31st March 2020

Particulars	Schedules	As on March 31, 2020	As on March 31, 2019
Income	. Second and		for an and the factor of the
Direct Income	9	2,20,60,000	1,72,50,835
Indirect Income	10	1,94,798	10,07,975
Total Income		2,22,54,798	1,82,58,810
Expenditures			
Employee Cost	11	82,40,760	65,93,516
Financial Expenses	12	14,200	5,843
Administrative Expenses	13	62,79,574	45,92,868
Total Expenditures		1,45,34,534	1,11,92,227
Income Before Depreciation		77,20,264	70,66,583
Depreciation	5	64,77,665	66,09,738
Excess of Income over Expenditures		12,42,599	4,56,845

For Lakshmankumar & Associates

Chartered Accountants UMAR & 450 New # 18 Bhagavanthan St. T. Nagar Lakshman Kuma Ang Varapu Proprietor Membership No. : 260543 Firm No. : 025432S

Date Place For Indira Educational & Charitable Trust

V.G.Raajendran Managing Trustee

Kr. R.Indira Trustee

PRINCIPAL INDIRA COLLEGE OF NURSING PANDUR - 631 203. THIRUVALLUR



: February 26, 2024

: Chennai

INDIRA COLLEGE OF NURSING (Indira Educational and Charitable Trust) Schedules to Balance Sheet as at 31st March 2020 Schedule 1 : Capital Fund

Particulars	As on March 31, 2020	As on March 31, 2019
Corpus Fund	2.000	2.000
General Fund	77,50,322	77,50,322
Total	77,52,322	77,52,322

Schedule 2 : Reserves & Surplus

· · · · · · · ·

Particulars	As on March 31, 2020	As on March 31, 2019
Opening Balance	5,79,58,080	5,75,01,235
Transferred From Income And Expenditure Act	12,42,599	4,56,845
Closing Balance	5,92,00,679	5,79,58,080

Schedule 3 : Secured Loans

Particulars	As on March 31, 2020	As on March 31, 2019
Shriram Transport Finance Co Ltd	6,91,157	3,44,058
Total	6,91,157	3,44,058

Schedule 4 : Unsecured Loans

Particulars	As on March 31, 2020	As on March 31, 2019
Loan from related parties	the second s	
Loan from Private parties	5,00,000	5,00,000
Total	5,00,000	5,00,000

Schedule 6 : Long Term Investments

Particulars	As on March 31, 2020	As on March 31, 2019
Fixed Deposit - IOB	15,20,420	7,50,000
Total	15,20,420	7,50,000







(Indira Educational and Charitable Trust)

Schedule 7 : Current Assets, Loans & Advances

Particulars	As on March 31, 2020	As on March 31, 2019
Loans & Advances	6,361	60,761
Secuirity Deposits	10,00,000	10,00,000
Sundry Debtors	63,25,850	34,01,100
Cash & Bank Balances	122637	21330
Total	74,54,848	44,83,191

Schedule 8 : Current Liabilities & Provisions

Particulars	As on March 31, 2020	As on March 31, 2019
Group Institution Balance	(19,45,244)	(39,00,250)
Sundry Creditors	4,39,570	3,21,501
Provisions	2,86,358	20,48,671
Total	(12,19,316)	(15,30,079)

MARA New # 18 Bhagavanthan St T.Nagar Chennai-17 O ACC



e Un

INDIRA COLLEGE OF NURSING

Indira Educational and Charitable Trust

Schedules to Income & Expenditure Account For The Year Ended 31st March 2020

Schedule 9 : Direct Income

Particulars	As on March 31, 2020	As on March 31, 2019
Tuition Fees Value Added Fees Break Batch Fees	1,06,30,000 1,14,30,000	90,61,000 81,89,835
Total	2,20,60,000	1,72,50,835

Schedule 10 : Indirect Income


Particulars	As on March 31, 2020	As on March 31, 2019
Other Income	83,898	4,42,325
Bus Fare	9,650	13,150
Application Fee	21,000	23,000
Transport Fees	54,250	3,32,500
Hostel Fees	26,000	1,97,000
Admision Canceleed/Reallocated Income		
Total	1,94,798	10,07,975


Schedule 11 : Employee Cost

Particulars	As on March 31, 2020	As on March 31, 2019
Salary to staffs	64,53,891	49,29,879
Employer Contribution to P.F	12,61,319	11,74,332
Staff Welfare	5,25,550	4,89,305
Total	82,40,760	65,93,516

Schedule 12 : Financial Expenses

Particulars	As on March 31, 2020	As on March 31, 2019
Bank Charges Interest Bank	14,200	5,843
Total	14,200	5,843








INDIRA COLLEGE OF NURSING Schedule 13 : Administrative Expenses

Particulars	As on March 31, 2020	As on March 31, 2019	
Admission Expenses	2,02,029	1,56,003	
Examination Expenses	96,096	74,204	
Guest Lecturer Charges	59,776	46,158	
Students Scholarship	3,21,582	2,48,320	
University Affiliation Fees	7,10,000	2,92,141	
College Function Expenses	1,67,223	1,29,126	
Clinical Expenses	5,29,664	4,08,997	
Vehicle Maintance	4,53,998	3,50,569	
Advertisement Expenses	56,750	43,821	
Amc Contract	2,00,516	1,54,835	
Seminars/Conference Expenses	1,70,249	1,31,463	
Books & Periodicals	3,02,665	2,33,713	
College House Keeping	1,21,066	93,485	
Consultancy Charges	1,51,333	1,16,856	
Medical Camp Expenses	3,21,582	2,48,320	
Documentaion Charges	45,400	35,057	
Donation	11,350	8,764	
Electricity Charges	1,43,009	1,10,429	
Garden Expenses	24,970	19,281	
Generator Maintenance	32,537	25,124	
Mess Expenses	93,070	71,867	
Inspection Expenses	56,750	43,821	
Insurance Charges	94,583	73,035	
Lab Expenses	1,51,333	1,16,856	
Office Maintenance	1,37,713	1,06,339	
Pooja Expenses	37,833	29,214	
Postage & Telegram	31,780	24,540	
Printing & Stationery	60,533	46,743	
Rates & Taxes	15,890	12,270	
Registration Fees	29,510	22,787	
Rent	6,26,294	4,83,613	
Repairs & Maintenance	2,76,182	2,13,263	
Security Charges	3,10,989	2,40,140	
Felephone Expenses	18,917	14,607	
Fravelling & Conveyance	1,24,849	96,407	
Jniform Expenses	91,556	70,698	
Total	62,79,574	45,92,868	



WMAR &

New # 18

T. Nagar

Chennai-17 ED ACC

ES



INDIRA COLLEGE OF NURSING Schedule 5 : FIXED ASSETS

Fixed Assets Schedule as per Income Tax Act, 1961 as on 31st March 2020
SI No Bouttoning Rate of WDV as on I

Particulars Kate of Depn WDV as on 01.04.2019 Additions Before Sep Additions After Sep Delation Total Depreciation for the year WDV & Buildings 10% 5,90,08,468 44,42,888 44,42,888 6,34,51,356 63,45,1366 5,90,08,468 5,90,08,468 44,42,888 - 3,53,216 5,90,08,468 5,90,08,468 44,42,888 - 3,53,216 5,90,98,453 5,90,98,468 5,90,98,468 44,42,888 - 3,53,216 5,90,98,453 5,90,98,453 5,90,98,453 6,94,51,356 63,45,136 5,90,98,453 5,90,98,453 5,90,98,468 44,42,888 - 3,53,216 5,99,29,29,23 5,98,29,29,23 5,98,29,29,23 5,98,29,29,23 5,98,29,29,23 5,98,29,29,23 5,98,29,29,23 5,98,29,29,24 5,98,29,29,24 5,98,29,29,24 5,98,29,29,24 5,98,29,29,24 5,98,29,29,24 5,98,29,29,24 5,98,29,29,24 5,98,29,29,24 5,99,29,29,24 5,99,29,24 5,99,29,24 5,99,29,24 5,99,29,24 5,99,29,24 5,99,29,24 5,99,29,24 5,99,29,24 5,99,29,24 5,99,29,24 5	5,79,49,574	64,77,665	6,44,27,239		1,78,486	44,57,563	0,97,97,190			
ParticularsKate of DepnWDV as on O1,04.2019Additions Before SepAdditions After SepDeletionTotalDepreciation for the yearWDV 31,0Land & Buildings College Buildings10%5,90,08,46844,42,88844,42,8886,34,51,35663,45,1365,7Vehicle Furniture & Fixtures Equipments Lab.Instruments Books15%3,53,21644,42,888-3,53,2165,3Sooks15%10%9,3339,333933933Lab.Instruments Books15%15%15%46,361-81,08412,163Books15%15%12,1633,47746,361-81,08412,163	4,22,915	62,974	4,85,889		1,32,125	14,675	3,39,089	15%	Total	
ParticularsKate of DepnWDV as on O1.04.2019Additions Before SepAdditions After SepDeletionTotalDepreciationWDVLand & Buildings College Buildings10%5.90,08,46844,42,88844,42,8886,34,51,35663,45,13663,45,1365,7Vehicles Furniture & Fixtures Equipments15%15%3,53,21644,42,888-3,53,2165,2,9825,7Computers & Accessories10%5,90,08,46844,42,8883,53,2165,2,9825,7Furniture & Fixtures Computers & Accessories10%9,3339,3339,333933933Lab.Instruments Computers & Accessories15%15%81,084-81,08412,16312,163	42,884	3,477	40,001					1.00	Books Library Booke	
ParticularsNate of DepnWDV as on 01.04.2019Additions Before SepAdditions 	26.90	12,100	48.284		46.361		,	15%	Computers & Accessories	0
ParticularsKate of DepnWDV as on O1.04.2019Additions Before SepPeletionTotalDepreciation for the yearWDV 31.0Land & Buildings College Buildings10%5,90,08,46844,42,88844,42,8886,34,51,35663,45,13663,45,1365,7Vehicles Furniture & Fixtures Equipments10%3,53,21644,42,888-3,53,2165,25,3Equipments10%9,3339,3339,333933933933	200	231 61	81 084	•			81,084	15%	Lab.Instruments	4 1
ParticularsKate of WDV as onWDV as on AdditionsAdditions peletionDeletionTotalDepreciationWDVLand & Buildings College Buildings10%5,90,08,46844,42,888After SepPeletionTotalfor the year31.0Vehicles Furniture & Fixtures15%3,53,21644,42,888-3,53,2165,3	8,400	933	9,333	•			9,333	10%	Equipments	
Particulars Kate of Depn WDV as on 01.04.2019 Additions Before Sep Deletion Total Depreciation WDV Land & Buildings Depn 01.04.2019 Before Sep After Sep Deletion Total for the year 31.0 College Buildings 10% 5,90,08,468 44,42,888 6,34,51,356 63,45,136 5,7 Vehicles 15% 3.53,216 15% 3.53,216 15% 15% 15%	3,00,234	52,982	3,53,216						Furniture & Fixtures	
Particulars Kate of Depn WDV as on 01.04.2019 Additions Before Sep Deletion Total Depreciation W Land & Buildings Depn 01.04.2019 Before Sep After Sep Deletion Total for the year 30 College Buildings 10% 5,90,08,468 44,42,888 6,34,51,356 63,45,136			2				3,53,216	15%	Vehicle	
Particulars Kate of Depn WDV as on 01.04.2019 Additions Before Sep Delation Total Depreciation Land & Buildings Depn 01.04.2019 Before Sep After Sep Delation Total for the year	5,71,06,220	63,45,136	6,34,51,356			44,42,888	5,90,08,468	10%	College Buildings Vehicles	
Particulars Kate of Depn WDV as on 01.04.2019 Additions Before Sep Deletion Total Depreciation	2								Land & Buildings	
Particulars Kate of WDV as on Additions Interim Total Depreciation	31.03.2020	for the year	iotal	Constant of	1	Before Sep	01.04.2019	udac		
	WDV as on	Depreciation	Total	alafian		Additi	WDV as on	Rate of	Particulars	SI No.



INDIRA COLLEGE OF NURSING PANDUR - 631 203. THIRUVALLUR 2013

MORA COLLEGE OF MURSING

parakana (polaka) in Dini dila appin Timer and sector a termitika, Shiphini self sa morenega respective and a Dini Shephini and a derivit above i present 500°, biakara i takit serie

IT CYCLE NAAC ACCREDITATION

2018-2019


CREEKE CONTRACTOR MO

INDIRA COLLEGE OF NURSING (Indira Educational and Charitable Trust) Balance Sheet as at 31st March 2019

.

Particulars	Schedule	As on March 31, 2019	As on March 31, 2018
Sources of Funds			2010
Capital Fund	1	77,52,322	77,52,322
Reserves & Surplus	2	5,79,58,080	5,75,01,235
Secured Loans	3	3,44,058	6,19,692
Unsecured Loans	4	5,00,000	8,60,000
Total Sources of Funds		6,65,54,460	6,67,33,249
Application of Funds			and and and
Fixed Assets	5	5,97,91,190	6,50,22,202
Long Term Investments	6	7,50,000	5,00,000
Current Assets, Loans & Advances, Deposits	7 .	44,83,191	34,96,896
Current Liabilities & Provisions	8	(15,30,079)	22,85,849
let Working Capital (7-8)	- 1	60,13,270	12,11,047
otal Application of Funds		6,65,54,460	6,67,33,249

For Lakshmankumar & Associates Chartered Accountants



Date Place : February 26, 2024 : Chennai



For Indira Educational & Charitable Trust

V.G.Raajendran

Rindira

Trustee

Managing Trustee

(Indira Educational and Charitable Trust)

Income & Expenditure Account For The Year Ended 31st March 2019

Particulars	Schedules	As on March 31, 2019	As on March 31, 2018
Income		and the second	Sector States
Direct Income	9	1,72,50,835	1,70,96,000
Indirect Income	10	10,07,975	8,05,823
Total Income		1,82,58,810	1,79,01,823
Expenditures			
Employee Cost	11	65,93,516	60,15,860
Financial Expenses	12	5,843	4,654
Administrative Expenses	13	45,92,868	36,58,745
Total Expenditures		1,11,92,227	96,79,259
Income Before Depreciation		70,66,583	82,22,564
Depreciation	5	66,09,738	84,88,115
Excess of Income over Expenditures		4,56,845	(2,65,551)

For Lakshmankumar & Associates

Chartered Accountants New # 18 Lakshman Kumar Anavaraphiai 17 Proprietor Membership No. : 260543 Firm No. : 025432S For Indira Educational & Charitable Trust

V.G.Raajendran

V.G.Raajendran Managing Trustee

R.Indira

Trustee

Date Place : February 26, 2024 : Chennai



INDIRA COLLEGE OF NURSING (Indira Educational and Charitable Trust) Schedules to Balance Sheet as at 31st March 2019 Schedule 1 : Capital Fund

Particulars	As on March 31, 2019	As on March 31, 2018	
Corpus Fund	2,000	2,000 77,50,322	
General Fund	77,50,322		
Total	77,52,322	77,52,322	

Schedule 2 : Reserves & Surplus

3

Particulars	As on March 31, 2019	As on March 31, 2018
Opening Balance	5,75,01,235	5,77,66,786
Transferred From Income And Expenditure Act	4,56,845	(2,65,551)
Closing Balance	5,79,58,080	5,75,01,235

Schedule 3 : Secured Loans

Particulars	As on March 31, 2019	As on March 31, 2018
Shriram Transport Finance Co Ltd	3,44,058	6,19,692
Total	3,44,058	6,19,692

Schedule 4 : Unsecured Loans

Particulars	As on March 31, 2019	As on March 31, 2018
Loan from related parties		toste de la company
Loan from Private parties	5,00,000	8,60,000
Total	5,00,000	8.60.000

Schedule 6 : Long Term Investments

Particulars	As on March 31, 2019	As on March 31, 2018	
Fixed Deposit - IOB	7,50,000	5,00,000	
Total	7,50,000	5,00,000	







(Indira Educational and Charitable Trust)

Schedule 7 : Current Assets, Loans & Advances

Particulars	As on March 31, 2019	As on March 31, 2018	
Loans & Advances	60,761	1,60,000	
Secuirity Deposits	10,00,000	10,00,000	
Sundry Debtors	34,01,100	22,87,015	
Cash & Bank Balances	21330	49,881	
Total	44,83,191	34,96,896	

Schedule 8 : Current Liabilities & Provisions

Particulars	As on March 31, 2019	As on March 31, 2018 7,17,744	
Group Institution Balance	(39,00,250)		
Sundry Creditors	3,21,501	6,40,280	
Provisions	20,48,671	9,27,825	
Total	(15,30,079)	22,85,849	

LUMAR New # 18 Bhagavanthan St. T.Nagar Chennai-17 ACCO

:



.,

INDIRA COLLEGE OF NURSING

Indira Educational and Charitable Trust

Schedules to Income & Expenditure Account For The Year Ended 31st March 2019

Sched	lule S	9:D	irect	Income	

Particulars	As on March 31, 2019	As on March 31, 2018
Tuition Fees Value Added Fees Break Batch Fees	90,61,000 81,89,835	1,69,98,000 98,000
Total	1,72,50,835	1,70,96,000

Schedule 10 : Indirect Income

Particulars	As on March 31, 2019	As on March 31, 2018
Other Income	4,42,325	4,27,723
Bus Fare	13,150	5,850
Application Fee	23,000	11,000
Transport Fees	3,32,500	76,250
Hostel Fees	1,97,000	2,85,000
Admision Canceleed/Reallocated Income		2,00,000
Total	10,07,975	8,05,823

Schedule 11 : Employee Cost

Particulars	As on March 31, 2019	As on March 31, 2018
Salary to staffs	49,29,879	44,75,456
Employer Contribution to P.F	11,74,332	10,87,344
Staff Welfare	4,89,305	4,53,060
Total	65,93,516	60,15,860

Schedule 12 : Financial Expenses

Particulars	As on March 31, 2019	As on March 31, 2018
Bank Charges Interest Bank	5,843	4,654
Total	5,843	4,654

PRINCIPAL INDIRA COLLEGE OF NURSING PANDUS 501 203. THIRUVALLUR




INDIRA COLLEGE OF NURSING Schedule 13 : Administrative Expenses

Particulars	As on March 31, 2019	As on March 31, 2018
Admission Expenses	1,56,003	1,24,274
Examination Expenses	74,204	59,112
Guest Lecturer Charges	46,158	36,770
Students Scholarship	2,48,320	1,97,815
University Affiliation Fees	2,92,141	2,32,724
College Function Expenses	1,29,126	1,02,864
Clinical Expenses	4,08,997	3,25,813
Vehicle Maintance	3,50,569	2,79,268
Advertisement Expenses	43,821	34,909
Amc Contract	1,54,835	1,23,344
Seminars/Conference Expenses	1,31,463	1,04,726
Books & Periodicals	2,33,713	1,86,179
College House Keeping	93,485	74,472
Consultancy Charges	1,16,856	93,089
Medical Camp Expenses	2,48,320	1,97,815
Documentaion Charges	35,057	27,927
Donation	8,764	6,982
Electricity Charges	1,10,429	87,970
Garden Expenses	19,281	15,360
Generator Maintenance	25,124	20,014
Mess Expenses	71,867	57,250
Inspection Expenses	43,821	34,909
Insurance Charges	73,035	58,181
Lab Expenses	1,16,856	93,089
Office Maintenance	1,06,339	84,711
Pooja Expenses	29,214	23,272
Postage & Telegram	24,540	19,549
Printing & Stationery	46,743	37,236
Rates & Taxes	12,270	9,774
Registration Fees	22,787	18,152
Rent	4,83,613	3,85,253
Repairs & Maintenance	2,13,263	1,69,888
Security Charges	2,40,140	1,91,299
Telephone Expenses	14,607	11,636
Travelling & Conveyance	96,407	76,799
Uniform Expenses	70,698	56,319
Total	45,92,868	36,58,745



PRINCIPAL INDIRA COLLEGE OF NURSING BANDUR - 631 203. THIRUVALLUR



7

.

·*/ • •

INDIRA COLLEGE OF NURSING Schedule 5 : FIXED ASSETS Fixed Assets Schedule as per Income Tax Act, 1961 as on 31st March 2019

SI No.	Particulars	Rate of	WDV as on	Additions	suc			Denreciation	INTEL
		Depn	01.04.2018	Before Sep	After Sep	Deletions	Total	for the upon	NO SE VUV
								tor the year	31.03.2019
	Land & Buildings								
-	College Buildings	100/	6 42 57 500						
	Vehicles	0/01	0,40,00,090		11,43,727	,	6,55,01,424	64,92,956	5,90,08,468
2	Vehicle	15%	A 16 649						
	Furniture & Fixtures	22	040'01'4			•	4,15,548	62,332	3,53,216
e	Furniture & Fixtures	10%	10.370						
	Equipments	2	2000			•	10,370	1,037	9,333
4	Lab.Instruments	15%	95 303						
	Books		000'00			•	95,393	14,309	81,084
5	Library Books	15%	1 13 102		000 10 0				
		2	CE1 'CL'1		000,65,2		3,78,193	39,104	3,39,089
	Total		C ED 45 500						
			202,22,00,0		13,78,727		6,64,00,928	66.09.738	5 97 91 190
							There are a second secon	22.12.100	



AND REAL

THIRUVALLUR

PRINCIPAL INDIRA COLLEGE OF NURSING PANDUR 531 203.

